

This page is intentionally blank.

Texas Education Agency 2021-22 Progress (TAPR) COBB 6TH GRADE CAMPUS (101910045) - GALENA PARK ISD - HARRIS COUNTY

Due to the cancellation of spring 2020 STAAR, 2022 and 2019 progress data are shown.





Texas Education Agency 2021-22 STAAR Participation (TAPR) COBB 6TH GRADE CAMPUS (101910045) - GALENA PARK ISD - HARRIS COUNTY

	State	District	Campus	African American	Hispanic		American Indian		Pacific Islander		Ed	Ed	Continu- ously Enrolled	ously	Econ	EB €EL (Current & Monitored)
	2022 STAAR Participation (All Grades)															
All€Tests																
Assessment Participant	99%	99%	100%	99%	100%	100%	*	100%	*	94%	100%	100%	100%	100%	100%	100%
Included in Accountability	93%	93%	93%	95%	94%	87%	*	80%	*	72%	94%	82%	98%	83%		

Texas Education Agency 2021-22 STAAR Participation (TAPR) COBB 6TH GRADE CAMPUS (101910045) - GALENA PARK ISD - HARRIS COUNTY

	State	District	Campus	African American	Hispanic	White	American Indian		Pacific Islander		Special Ed (Current)	Ed	Continu- ously Enrolled	ously	Econ	EB €EL (Current & Monitored)
Not Included in Accountability: Other Exclusions	1%	2%	1%	0%	2%	0%	0%	0%	-	0%	1%	5%	1%	2%	1%	2%
Not Tested	12%	3%	3%	5%	2%	13%	0%	0%	-	0%	1%	0%	1%	6%	3%	1%
Absent	2%	2%	3%	5%	2%	13%	0%	0%	-	0%	0%	0%	1%	6%	3%	1%

Texas Education Agency 2021-22 Attendance, Graduation, and Dropout Rates (TAPR) COBB 6TH GRADE CAMPUS (101910045) - GALENA PARK ISD - HARRIS COUNTY

State District Campus	African American Hispanic	American White Indian	

Texas Education Agency 2021-22 CCMR-Related Indicators (TAPR) COBB 6TH GRADE CAMPUS (101910045) - GALENA PARK ISD - HARRIS COUNTY


There is no data for this campus.

Texas Education Agency 2021-22 Student Information (TAPR) COBB 6TH GRADE CAMPUS (101910045) - GALENA PARK ISD - HARRIS COUNTY

		Membership			Enrollment			
	Car			Campus				
Student Information	Count	Percent	District	State	Count	Percent	District	State
Total Students	1 016	100.0%	21 400	5,402,928	1 016	100.0%	.21/431	5 427 37
Students by Grade:	1,010	100.070	21,100	0,102,720	1,010	100.070	21,101	0,127,0
Early Childhood Education	0	0.0%	0.3%	0.3%	0	0.0%	0.4%	0.4
Pre-Kindergarten	0	0.0%	4.6%	4.1%	0	0.0%	4.6%	4.1
Pre-Kindergarten: 3-year Old	0	0.0%	0.5%	0.6%	0	0.0%	0.5%	0.6
Pre-Kindergarten: 4-year Old	0	0.0%	4.1%	3.5%	0	0.0%	4.1%	3.5
Kindergarten	0	0.0%	6.6%	6.8%	0	0.0%	6.5%	6.8
Grade 1	0	0.0%	6.8%	7.1%	0	0.0%	6.8%	7.1
Grade 2	0	0.0%	6.5%	7.1%	0	0.0%	6.5%	7.1
Grade 3	0	0.0%	6.7%	7.1%	0	0.0%	6.7%	7.1
Grade 4	0	0.0%	6.7%	7.1%	0	0.0%	6.7%	7.1
Grade 5	0	0.0%	7.0%	7.2%	0	0.0%	7.0%	7.2
Grade 6	1,016	100.0%	7.0%	7.4%	1,016	100.0%	7.0%	7.4
Grade 7	0	0.0%	7.8%	7.7%	0	0.0%	7.8%	7.7
Grade 8	0	0.0%	8.1%	7.9%	0	0.0%	8.1%	7.8
Grade 9	0	0.0%	8.0%	8.8%	0	0.0%	8.0%	8.8
Grade 10	0	0.0%	8.0%	7.6%	0	0.0%	8.0%	7.5
Grade 11	0	0.0%	8.0%	7.2%	0	0.0%	8.0%	7.2
Grade 12	0	0.0%	8.1%	6.7%	0	0.0%	0.08.1%	6.7

Texas Education Agency 2021-22 Student Information (TAPR) COBB 6TH GRADE CAMPUS (101910045) - GALENA PARK ISD - HARRIS COUNTY

		Membership				Enrollment			
	Car	npus			Car	npus			
Student Information	Count	Percent	District	State	Count	Percent	District	State	
Students w/ Disciplinary Placements (2020-21)	3	0.2%	0.3%	0.6%					
Students w/ Dyslexia	28	2.8%	2.5%						



Texas Education Agency 2021-22 Staff Information (TAPR) COBB 6TH GRADE CAMPUS (101910045) - GALENA PARK ISD - HARRIS COUNTY

	Campus				
Staff Information 0	Count/Average	Percent	District	State	
Total Staff	94.4	100.0%	100.0%	100.0%	
Professional Staff:	85.6	90.7%	60.5%	64.1%	
Teachers	75.6	80.1%	43.4%	49.3%	
Professional Support	6.0	6.4%	12.6%	10.7%	
Campus Administration (School Leadership)	4.0	4.2%	2.8%	2.9%	
Educational Aides:	8.8	9.3%	7.9%	11.1%	
Librarians and Counselors (Headcount):					
Full-time Librarians	1.0	n/a	19.0	4,194.0	
Part-time Librarians	0.0	n/a	2.0	607.0	
Full-time Counselors	2.0	n/a	49.0	13,550.0	
Part-time Counselors	0.0	n/a	0.0	1,176.0	
Total Minority Staff:	74.1	78.6%	80.0%	52.1%	
Teachers by Ethnicity:					
African American	36.9	48.8%	30.7%	11.2%	
Hispanic	17.5	23.2%	40.1%	28.9%	
White	14.2	18.8%	22.9%	56.4%	
American Indian	0.0	0.0%	0.3%	0.3%	
Asian	5.0	6.6%	4.1%	1.9%	
Pacific Islander	0.0	0.0%	0	0.1%	
Two or More Races	20	2.6%		1.2%	
Teach by Sex					
Mal	21.0		27.	4.1%	
F AS	54.6	72	72.	75.9%	
chers by Higi Degree Held:					
Regree			1.	1.4%	
B Kors	55	13 5%		72.6%	
Ma	18			2%	
Docto	2.0		1.	0.8%	
Teache Yea Example:				2.0.0	
Beginning Teache	4.3	5.7%		_	

Expe



Texas Education Agency 2021-22 Staff Information (TAPR) COBB 6TH GRADE CAMPUS (101910045) - GALENA PARK ISD - HARRIS COUNTY

		Campus			
Staff Information	C	Count/Average	Percent	District	State
Over 30 Years Experience		2.0	2.6%	2.6%	2.9%
Number of Students per Teacher		13.4	n/a	15.3	14.6

Staff Information	Campus	District	State
Experience of Campus Leadership:			
Average Years Experience of Principals	5.0	8.2	6.3
Average Years Experience of Principals with District	5.0	7.4	5.4
Average Years Experience of Assistant Principals	4.3	6.5	5.5
Average Years Experience of Assistant Principals with District	4.3	5.8	4.8
Average Years Experience of Teachers:	10.5	10.5	11.1
Average Years Experience of Teachers with District:	7.2	8.2	7.2
Average Teacher Salary by Years of Experience (regular de	uties only):		
Beginning Teachers	\$40,056	\$44,145	\$51,054
1-5 Years Experience	\$61,894	\$61,573	\$54,577
6-10 Years Experience	\$63,331	\$62,853	\$57,746
11-20 Years Experience	\$65,437	\$65,372	\$61,377
21-30 Years Experience	\$69,756	\$69,734	\$65,949
Over 30 Years Experience	\$55,566	\$73,409	\$71,111
Average Actual Salaries (regular duties only):			
Teachers	\$62,708	\$62,966	\$58,887
Professional Support	\$76,776	\$73,587	\$69,505
Campus Administration (School Leadership)	\$91,605	\$93,766	\$84,990
Instructional Staff Percent:	n/a	58.2%	64.9%
Contracted Instructional Staff (not incl. above):	0.0	0.0	2,113.6

	Cam	npus							
Program Information	Count	Percent	District	State					
Teachers by Program (population served):									
Bilingual/ESL Education	3.3	4.4%	17.9%	6.2%					
Career and Technical Education	0.0	0.0%	7.9%	5.2%					
Compensatory Education	1.0	1.3%	0.5%	3.0%					
Gifted and Talented Education	0.9	1.2%	0.5%	1.7%					
Regular Education	64.7	85.5%	63.9%	70.8%					

Texas Education Agency 2021-22 Staff Information (TAPR) COBB 6TH GRADE CAMPUS (101910045) - GALENA PARK ISD - HARRIS COUNTY

	Carr	npus		
Program Information	Count	Percent	District	